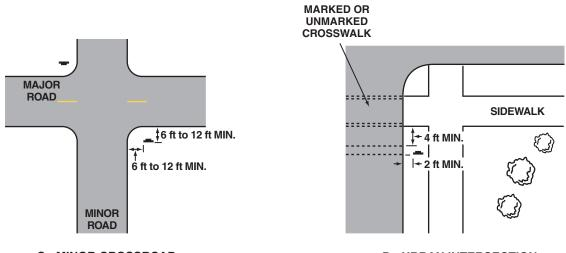


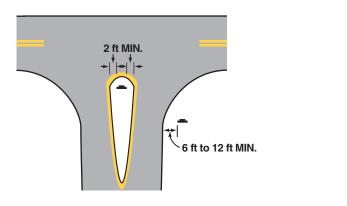
**A - ACUTE ANGLE INTERSECTION** 

**B - CHANNELIZED INTERSECTION** 

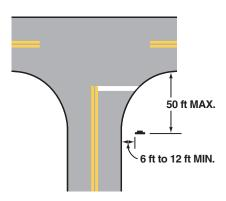


**C - MINOR CROSSROAD** 

**D - URBAN INTERSECTION** 



**E - DIVISIONAL ISLAND** 



F - WIDE THROAT INTERSECTION

Note: Lateral offset is a minimum of 6 feet measured from the edge of the shoulder, or 12 feet measured from the edge of the traveled way. Lower minimums may be used in urban areas, or where lateral offset space is limited, based on engineering judgement